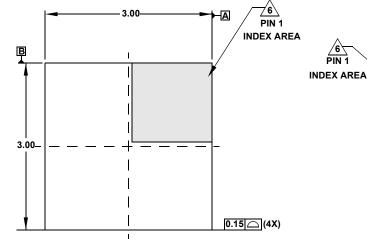
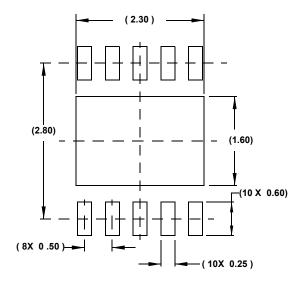
## **Package Outline Drawing**

## L10.3x3D

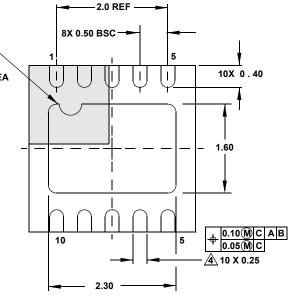
10 LEAD DUAL FLAT NO-LEAD PLASTIC PACKAGE Rev 2, 3/15



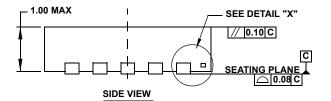


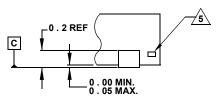






BOTTOM VIEW







NOTES:

- 1. Dimensions are in millimeters. Dimensions in ( ) for Reference Only.
- 2. Dimensioning and tolerancing conform to ASME Y14.5m-1994.
- 3. Unless otherwise specified, tolerance : Decimal ± 0.05 Angular: ±2.50°
- A Dimension applies to the metallized terminal and is measured between 0.015mm and 0.30mm from the terminal tip.
- Tiebar shown (if present) is a non-functional feature and may be located on any of the 4 sides (or ends).
- Chi The configuration of the pin #1 identifier is optional, but must be located within the zone indicated. The pin #1 identifier may be either a mold or mark feature.
- 7. Compliant to JEDEC MO-229-WEED-3 except exposed pad length (2.30mm).