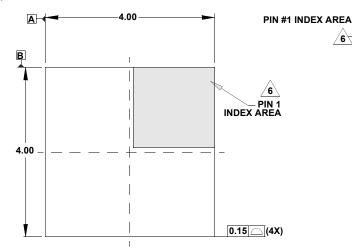
∕6∖⊤

1

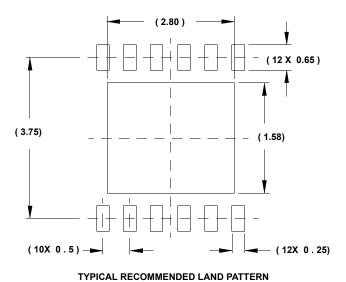
## **Package Outline Drawing**

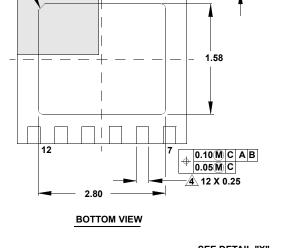
## L12.4x4A

**12 LEAD DUAL FLAT NO-LEAD PLASTIC PACKAGE** Rev 3, 3/15



TOP VIEW



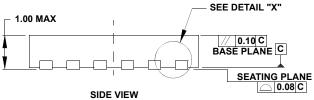


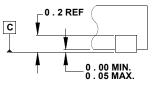
2.5 REF -

10X 0.50 BSC

6

12X 0.45







NOTES:

1. Dimensions are in millimeters. Dimensions in ( ) for Reference Only.

- 2. Dimensioning and tolerancing conform to AMSE Y14.5m-1994.
- 3. Unless otherwise specified, tolerance : Decimal ± 0.05
- 4. Lead width applies to the metallized terminal and is measured between 0.15mm and 0.30mm from the terminal tip.
- 5. Tiebar shown (if present) is a non-functional feature and may be located on any of the 4 sides (or ends).
- 6. The configuration of the pin #1 identifier is optional, but must be located within the zone indicated. The pin #1 identifier may be either a mold or mark feature.

1