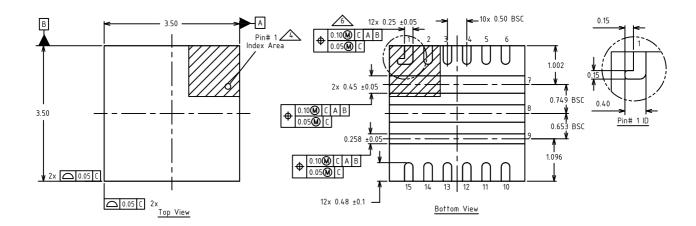
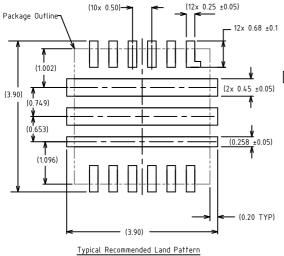
Plastic Packages for Integrated Circuits

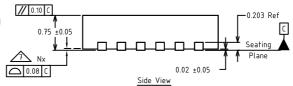
Package Outline Drawing

L15.3.5x3.5

15 Lead Thin Quad Flat No-Lead Package (TQFN) Rev 3, 10/2021







NOTES

- 1. Dimensioning and tolerancing conform to ASME Y14.5–2009.
- 2. All dimensions are in millimeters.
- 3. N is the total number of terminals.
- Λ The location of the marked terminal #1 identifier is within the hatched area.
- 5. ND and NE refer to the number of terminals on D and E side respectively.
- ⚠Dimension applies to metallized terminal and is measured between 0.15mm and 0.30mm from the terminal tip. If the terminal has a radius on the other end of it, dimension b should not be measured in that radius area.
- \triangle Coplanarity applies to the terminals and all other bottom surface metallization.