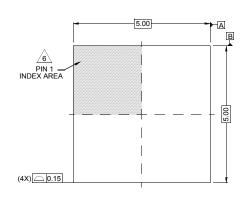
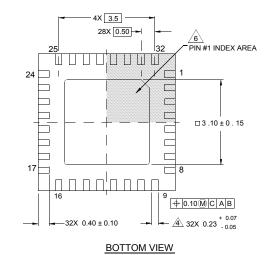
## **Package Outline Drawing**

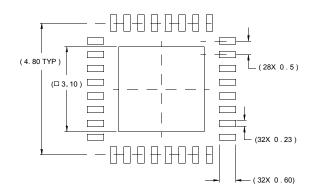
## L32.5x5

32 LEAD QUAD FLAT NO-LEAD PLASTIC PACKAGE Rev 3, 4/10

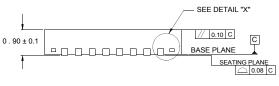


TOP VIEW

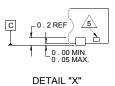




## TYPICAL RECOMMENDED LAND PATTERN







NOTES:

- 1. Dimensions are in millimeters. Dimensions in ( ) for Reference Only.
- 2. Dimensioning and tolerancing conform to AMSE Y14.5m-1994.
- 3. Unless otherwise specified, tolerance : Decimal  $\pm 0.05$
- Dimension applies to the metallized terminal and is measured between 0.15mm and 0.30mm from the terminal tip.
- $\underline{5}$  Tiebar shown (if present) is a non-functional feature.
- <u>6</u> The configuration of the pin #1 identifier is optional, but must be located within the zone indicated. The pin #1 indentifier may be either a mold or mark feature.