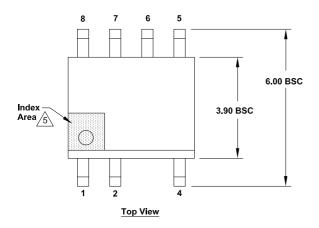
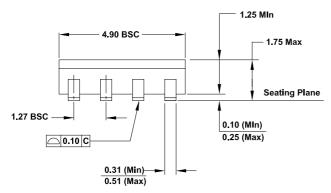
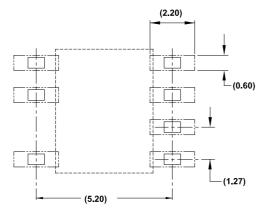
## **Plastic Packages for Integrated Circuits**

## **Package Outline Drawing**

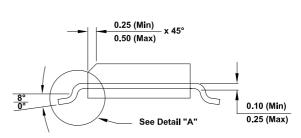
M7.15A
7 Lead Narrow Body Small Outline Plastic Package (SOIC)
Rev 1,12/20



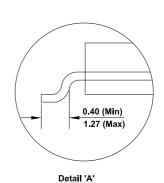




Typical Recommended Land Pattern



Side View "B"



## Notes:

- Dimensions are in millimeters.
   Dimensions in ( ) for Reference Only.
- 2. Dimensioning and tolerancing conform to ASME Y14.5m-1994.
- 3. Unless otherwise specified, tolerance: Decimal  $\pm 0.05$
- Dimension does not include interlead flash or protrusions.
   Interlead flash or protrusions shall not exceed 0.255mm per side.
- 5 The pin #1 identifier may be either a mold or mark feature.
  - 6. The chamfer on the body is optional. If it is not present, a visual index feature must be located within the crosshatched area.