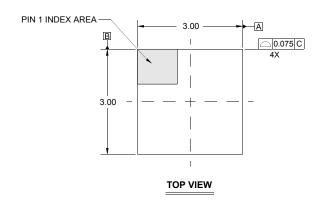
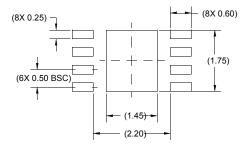
Package Outline Drawing

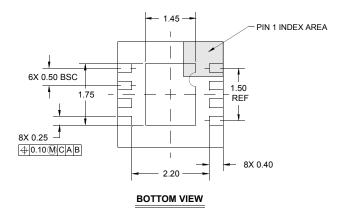
L8.3x3G

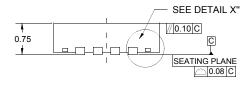
8 LEAD THIN DUAL FLAT NO-LEAD PLASTIC PACKAGE (TDFN) Rev 1, 5/15



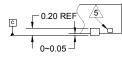


TYPICAL RECOMMENDED LAND PATTERN





SIDE VIEW



DETAIL "X"

NOTES:

- Controlling dimensions are in mm. Dimensions in () for reference only.
- 2. Unless otherwise specified, tolerance: Decimal ± 0.05 Angular $\pm 2^{\circ}$
- 3. Dimensioning and tolerancing conform to JEDEC STD MO220-D.
- 4. The configuration of the pin #1 identifier is optional, but must be located within the zone indicated. The pin #1 identifier may be either a mold or mark feature.
- 5. Tiebar shown (if present) is a non-functional feature and may be located on any of the 4 sides (or ends).

